

PORTFOLIO MANAGERS' VIEWS 28 FEBRUARY 2022





MALAYSIA & REGIONAL

- 1. THE WEEK IN REVIEW (21-25 February 2022): Markets globally were roiled by the Russian invasion of Ukraine on 24 February 2022. Events have unfolded rapidly as Kyiv lay under siege by Russian forces. Investor are concerned that the crisis may escalate further. Over the weekend, Western allies opted for the "nuclear option" of removing selected Russian banks from the world's international payments network, SWIFT (Society for Worldwide Interbank Financial Communication). This is a crippling blow for Russian companies and will cutoff their access to international markets. In a major turning point, Germany departed from its military averse foreign policy by agreeing to send weapons to Ukraine. It also announced an increase in its military spending and projects to reduce its reliance on Russian natural gas. Geopolitical tensions are likely to remain heightened in the coming days. This will keep investors in a risk-off mode.
- **2. STRATEGY & COMMENTS**: We intend to take advantage of any weakness in the market to increase our weighting in Malaysia and regional equities. Our reasons are as follows:
- i) Foreign flows have improved in 2022. In 2021, foreign investors net sold approximately RM 3.1 billion of Malaysia equities. However, YTD @ 18 Feb 2022, foreigners have net bought RM 2.0 bil worth of Malaysia equities (foreigners were net buyers in 5 out of 7 weeks this year). Last year, Asean economies were disrupted by the movement restrictions due to the Covid-19 pandemic. This is no longer the case as Asean economies reopen and their vaccination rates catch up with the rest of the world. Foreign funds have net bought an estimated US\$3.9 bil in ASEAN equities this year the highest year-to-date net inflow since 2013 (source: Bloomberg, J.P. Morgan). In spite of the renewed buying, foreign holding in Malaysia is at 20.2% a 15-year low.

NVESTMENT SERVICES BERHAD 199701004894 (420390-M) 20 years and beyond

MALAYSIA & REGIONAL ('cont)

- **ii)** Local buying of equities will improve. According to the FM Tg Zafrul, 7 mil EPF members have withdrawn a total of RM 101 billion from EPF through the 3 withdrawal schemes (i-Lestai, i-Sinar and i-Citra). No new withdrawal schemes are expected to be announced. We believe the pressure from withdrawals is behind us. EPF is usually a beneficiary of net inflows as new contributions normally exceed withdrawals. For example, EPF had RM 75.9 bil of contributions and RM 44.8 bil of withdrawals (ie. net inflow of RM31 billion) in 2019. In 2022, EPF should revert to a net inflow position as withdrawals subside. It is therefore reasonable to expect EPF to channel more funds to the equity local market in 2022.
- **iii) Value is "In", growth is "Out"**. Last year, "tech heavy" markets such as Taiwan and Korea outperformed due to the appreciation of technology stocks. However, with up to 7 rate hikes expected by the US FED in 2022, growth stocks have been under pressure. The correction in growth plays has weighed down on tech heavy markets like Korea and Taiwan. Meanwhile, investors are cautious on China due to government policy risks. As investors continue to shift from growth to value and cyclicals, Asean has become more attractive as its markets are dominated by "old economy" value plays.
- (iv) Energy prices are tilted to the upside as the conflict in Ukraine continues. Russia accounts for 12% and 16% of the global production of oil and natural gas respectively. Russia's exclusion from SWIFT may risk disrupting its commodity exports including oil and gas. Approximately 83% of Russia's exports are paid in USD & Euro. Malaysia is one of the few countries in Asia which is a net beneficiary of higher oil and gas prices (O&G accounts for ~5% of Malaysia's exports by value). This comes as CPO prices hovers at an all time high level of ~RM6,000 per tonne. Meanwhile, Malaysia's electronic and electrical exports (37% of exports) continues to be robust growing by 18% YoY in 2021.

INVESTMENT SERVICES BERHAD 199701004894 (420390-M) 20 years and beyond

MALAYSIA & REGIONAL ('cont)

Due to the balance of these factors, we would be buyers on weakness of Malaysia and regional equities. Before we end, it is worth mentioning that previous US Federal Reserve hiking cycles since 1980 were usually positive for global equities. Finally, with the global economy recovering from the pandemic, there are no signs of a recession in sight.

MALAYSIA



Exhibit 1: FBM KLCI and FBM Shariah Index over the Past 30 days



Exhibit 2: USDMYR FX over the Past 30 days



Exhibit 3: Sector Performance Indices (2 Weeks, %)

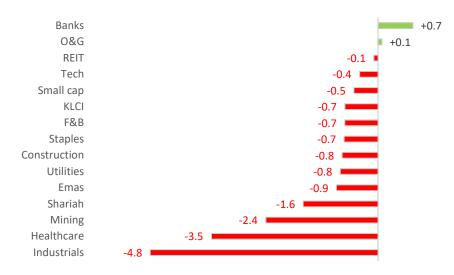


Exhibit 4: Sector Performance Indices (Year-to-Date, %)



MALAYSIA



Exhibit 5: Premium/Discount to the Region based on Forward PER (%)



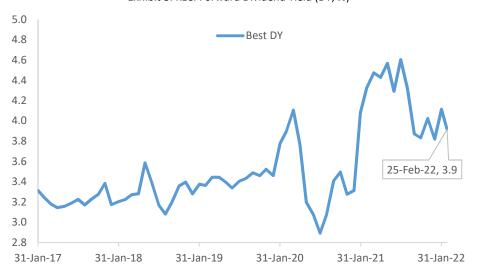
Exhibit 6: KLCI Forward Price-Earnings Ratio (PER, x)



Exhibit 7: KLCI Forward Price-to-Book Ratio (PBR, x)

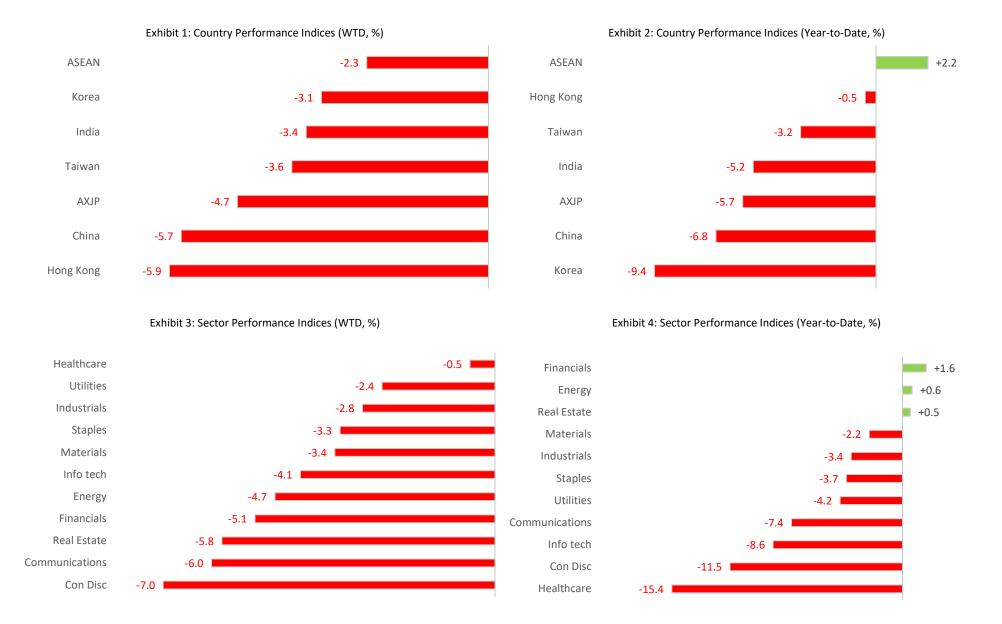


Exhibit 8: KLCI Forward Dividend Yield (DY, %)



REGIONAL





REGIONAL



Exhibit 5: Country Valuations: Forward Price-Earnings Ratio (PER, x) from Dec 2019-Current

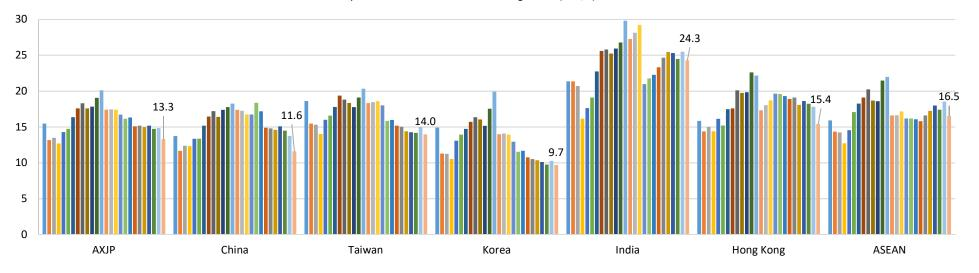
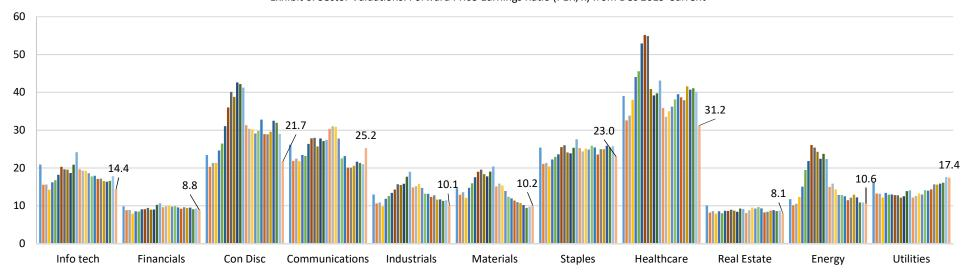
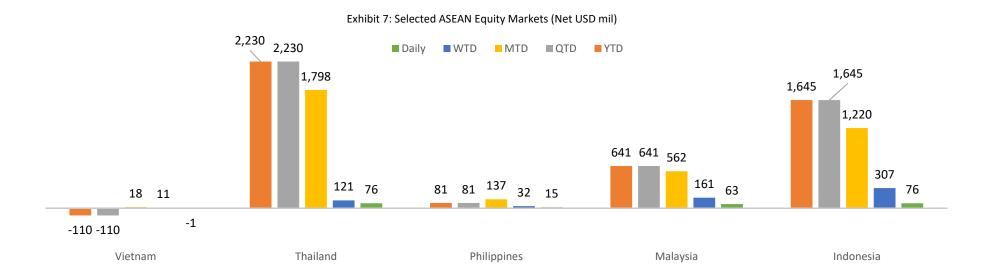


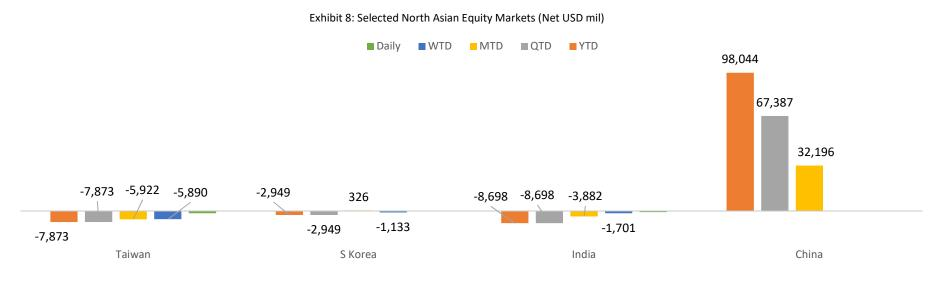
Exhibit 6: Sector Valuations: Forward Price-Earnings Ratio (PER, x) from Dec 2019-Current













Disclaimer

This document is prepared for general circulation and for information purposes only and under no circumstances should it be considered or intended as an offer to sell or a solicitation of an offer to buy the securities referred to herein. Investors should note that values of such securities, if any, may fluctuate and that each security's price or value may rise or fall. Opinions or recommendations contained herein are in form of technical ratings and fundamental ratings. Fundamental ratings include various financial data from the income statement, balance sheet, and cash flow statement items such as sales, profit, all important ratios, cash flows, working capital, cash conversion cycle and etc. over the past guarters and years. Technical ratings may differ from fundamental ratings as technical valuations apply different methodologies and are purely based on price and volume-related information extracted from the relevant jurisdiction's stock exchange in the equity analysis. Accordingly, investors' returns may be less than the original sum invested. Past performance is not indicative of future performance. This document is not intended to provide personal investment advice and does not take into account the specific investment objectives, the financial situation and the particular needs of persons who may receive or read this document. Investors should therefore seek financial, legal and other advice regarding the appropriateness of investing in any securities or the investment strategies discussed or recommended in this document. The information contained herein has been obtained from sources believed to be reliable but such sources have not been independently verified by Apex Investment Services Berhad ("AISB") and consequently no representation is made as to the accuracy or completeness of this document by AISB and it should not be relied upon as such. Accordingly, AISB and its officers, directors, associates, connected parties and/or employees (collectively, "Representatives") shall not be liable for any direct, indirect or consequential losses or damages that may arise from the use or reliance of this document. Any information, opinions or recommendations contained herein are subject to change at any time, without prior notice. This document may contain forward-looking statements which are often but not always identified by the use of words such as "anticipate", "believe", "estimate", intend", "plan", "expect", "forecast", "predict" and "project" and statements that an event or result "may", "will", "can", "should", "could " or "might" occur or be achieved and other similar expressions. Such forward-looking statements are based on assumptions made and information currently available to us and are subject to certain risks and uncertainties that could cause the actual results to differ materially from those expressed in any forward-looking statements. Readers are cautioned not to place undue relevance on these forward looking statements. AISB expressly disclaims any obligation to update or revise any such forward-looking statements to reflect new information, events or circumstances after the date of this publication or to reflect the occurrence of unanticipated events. AISB and its officers, directors and employees, including persons involved in the preparation or issuance of this document, may, to the extent permitted by law, from time to time participate or invest in financing transactions with the issuer(s) of the securities mentioned in this document, perform services for or solicit business from such issuers, and/or have a position or holding, or other material interest or effect ransactions, in such securities or options thereon, or other investments related thereto. In addition, it may make markets in the securities mentioned in the material presented in this document. One or more directors, officers and/or employees of AISB may be a director of the issuers of the securities mentioned in this document to the extent permitted by law. This document is prepared for the use of AISB clients, consultants or Representatives and may not be reproduced, altered in any way, transmitted to, copied or distributed to any other party in whole or in part in any form or manner without the prior express written consent of AISB. AISB and its Representatives accepts no liability whatsoever for the actions of third parties in this respect. This document is not directed to or intended for distribution to or use by any person or entity who is a citizen or resident of or located in any locality, state, country or other jurisdiction where such distribution, publication, availability or use would be contrary to law or regulation. This document is for distribution only under such circumstances as may be permitted by applicable law. The securities described herein may not be eligible for sale in all jurisdictions or to certain categories of investors. Without prejudice to the foregoing, the reader is to note that additional disclaimers, warnings or qualifications may apply based on geographical location of the person or entity receiving this document.

This document has not been reviewed by the Securities Commission Malaysia ("SC"), Federation of Investment Managers Malaysia ("FIMM") and Employees Provident Fund ("EPF"). The SC, FIMM and EPF are not liable for this document and are not in any way associated with this document. The SC, FIMM and EPF are not responsible for the contents herein and do not make any representation on the accuracy or completeness of this document, either in whole or in part.

Data, charts and news sources are derived from Bloomberg. Portfolio Managers' Views are from AISB